

Project:

#### Main project data

Project number:

Project name: Planner: Building developer: Agent: Road: Road: ZIP: ZIP: Location: Location: Telephone: Telephone: Fax: Fax: E-Mail: E-Mail:

#### Main data for dynamic amortization calculation

Yearly rate of inflation: 0.0 % Yearly rate of price 0.0 % Interest rate: 0.0 % increases of electricity tariff:

#### **Investment costs**

Comparison facility New facility

Article nr.: Article nr.:

Article: Article:

Number of luminaires:		0	Number of luminaires:		0
Price / luminaire (without lamp):	EUR	0.00	Price / luminaire (without lamp):	EUR	0.00
Amount lamps / luminaire:		0	Amount lamps / luminaire:		0
Price / lamp:	EUR	0.00	Price / lamp:	EUR	0.00
Installation costs per luminaire:	EUR	0.00	Installation costs per luminaire:	EUR	0.00

Investment costs: EUR 0 Investment costs: EUR 0



Project:

### Operation costs without energy costs / year

Comparison facility			New facility		
Amount lamps / luminaire:		0	Amount lamps / luminaire:		0
Price / lamp:	EUR	0.00	Price / lamp:	EUR	0.00
Lamp change costs / luminaire:	EUR	0.00	Lamp change costs / luminaire:	EUR	0.00
Disposal costs / lamp:	EUR	0.00	Disposal costs / lamp:	EUR	0.00
Econom. service life / lamp:	h	0	Econom. service life / lamp:	h	0
Operation hours / year:	h	0	Operation hours / year:	h	0
Maintenance costs / luminaire / year:	EUR	0.00	Maintenance costs / luminaire / year:	EUR	0.00
Expected service life of facility in years	s:	10	Expected service life of facility in years:		10
Total quantity lamps:		0	Total quantity lamps:		0
Operation costs without energy co	sts / year		Operation costs without energy cost	ts / yea	ar
(static calculation):	EUR	0	(static calculation):	EUR	0
(dynamic calculation):	EUR	0	(dynamic calculation):	EUR	0

## Energy costs / year

Comparison facility						New facility				
Lamp type:					0	Lamp type:				0
Lamp wattage:			W		0	Lamp wattage:			W	0
CG power loss:			W		0	CG power loss:			W	0
Control gear:					0	Control gear:				0
Dimming of luminaires:						Dimming of luminaire	:S:			
Operation:	%	100	(	)	0	Operation:	%	100	C	0
Hours / year:	h	0	(	)	0	Hours / year:	h	0	C	0
System power:	W	0	(	)	0	System power:	W	0	C	0
Electricity tariff / kWh:			EUR	0.00	0	Electricity tariff / kWh:			EUR	0.000
CO2 factor in kg/kWh:				0.	6	CO2 factor in kg/kWh:				0.6
Power input of facility:			kW	0.0	0	Power input of facility	<b>y</b> :		kW	0.00
Energy consumption / y	/ear:		kWh		0	Energy consumption	/ year:		kWh	0
CO2 emission of facility	// year	:	t	0.0	0	CO2 emission of facil	lity / year	:	t	0.00
Energy costs / year:						Energy costs / year				
(static calculation):			EUR		0	(static calculation):			EUR	0
(dynamic calculation):		EUR		0	(dynamic calculation):			EUR	0	



Project:

## Cost overview / year (static costs comparison)

		Comparison facility	New facility
Linear depreciation of investment costs	EUR	0.00	0.00
	%	0	0
Average operation costs without energy costs	EUR	0.00	0.00
(static calculation)	%	100	0
Average energy costs (static calculation)	EUR	0.00	0.00
	%	100	0
Total operation costs	EUR	0.00	0.00
	%	100	0
Total costs	EUR	0.00	0.00
Total costs	%	100	0
CO2 emissions	t	0.00	0.00
	%	100	0



Project:

### **Dynamic comparison of operation costs / service life (C3)**

		Comparison facility	New facility
Operation costs without energy costs	EUR	0.00	0.00
	%	100	0
Energy costs	EUR	0.00	0.00
	%	100	0
Total operation costs	EUR	0.00	0.00
	%	100	0
Complete savings	EUR		0.00
Rate of return	%		0.00


### **Dynamic comparison of total costs / service life (C4)**

		Comparison facility	New facility
Operation costs without energy costs	EUR	0.00	0.00
	%	100	0
Energy costs	EUR	0.00	0.00
	%	100	0
Total operation costs	EUR	0.00	0.00
	%	100	0
Final rate of investment costs	EUR	0.00	0.00
	%	100	0
Complete savings	EUR		0.00
Rate of return	%		0.00



Project:

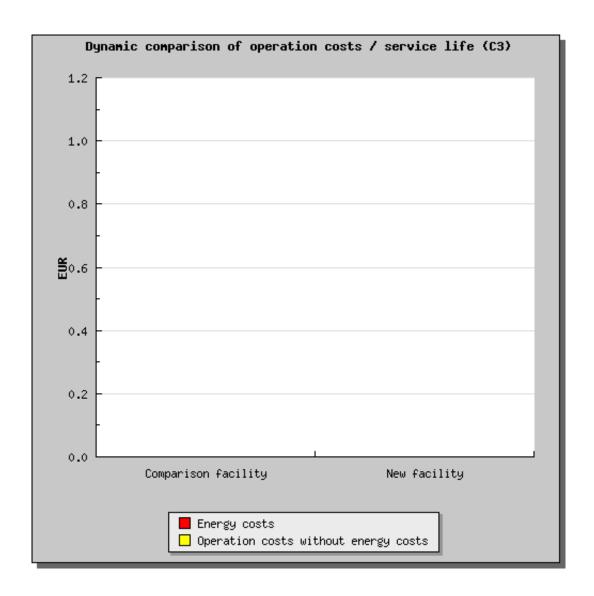
#### Cost overview / year (static costs comparison)





Project:

### **Dynamic comparison of operation costs / service life (C3)**

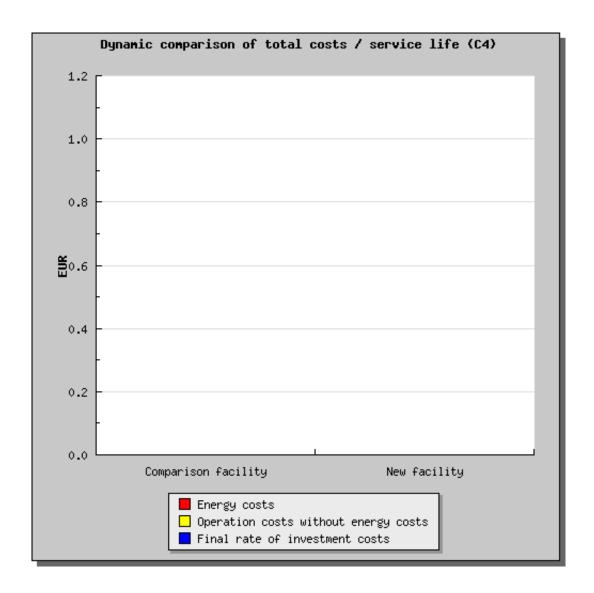


Complete savings: 0 EUR Rate of return: 0.00%



Project:

#### **Dynamic comparison of total costs / service life (C4)**

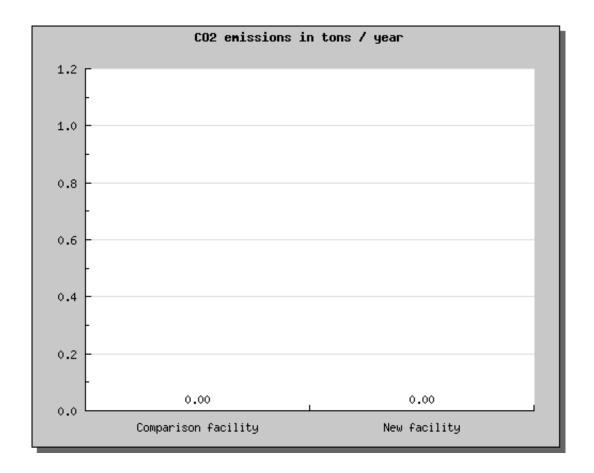


Complete savings: 0 EUR Rate of return: 0.00%



Project:

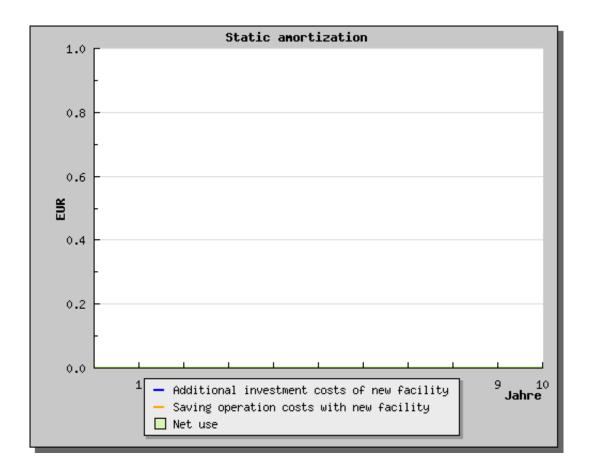
### CO2 emissions in tons / year





Project:

### **Static amortization**

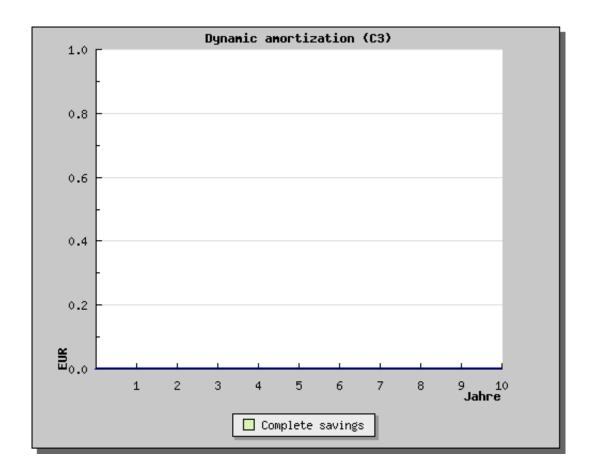


No amortization during service life



Project:

## **Dynamic amortization (C3)**

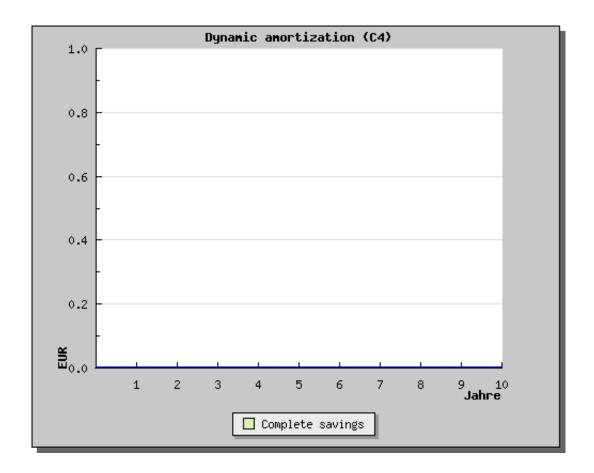


Complete savings: 0 EUR Rate of return: 0.00%



Project:

### **Dynamic amortization (C4)**



Complete savings: 0 EUR

No amortization during service life

Rate of return: 0.00%



The lighting results are based on specifications from DIN EN 13201-3 and serve as orientation for evaluating energy-efficient road lighting systems. The results do not replace detailed planning. These can be implemented by forwarding the data to standard light calculation software products such as Dialux and Relux. A warranty / liability for this free calculation is not assumed by Siteco. In this regard we refer to the services offered by lighting design and engineering offices.

Values below are based on precise calculations with calibrated lamps, luminaires and their configurations. In practice, gradual deviations may occur. Liability claims for luminaire data are excluded. The manufacturer assumes no liability for subsequent damage to users or third parties.